

# **Environmental Product Declaration**

according to ISO 14025



Printed Décor Laminate Floor Covering

EPLF® European Producers of Laminate Flooring e.V.

Number of declaration EPD-ELF-2009211-E

Institut Bauen und Umwelt e.V. www.bau-umwelt.com



	Summary Environmental Product-Declaration
Institut Bauen und Umwelt e.V. www.bau-umwelt.com	Program operator
EPLF® European Producers of Laminate Flooring e.V. Mittelstr. 50 33602 Bielefeld Germany	Declaration holder
EPD-ELF-2009211-E	Declaration number
Printed Décor Laminate Floor Covering (PDL Floor Covering) This declaration is an environmental product declaration according to ISO 14025 describing the environmental performances of the construction products mentioned. It shall promote the development of the sustainable and health-friendly building. In this validated declaration, all relevant environmental data are disclosed. The declaration is based on the PCR document "floor coverings", year 2008-01.	Declared building product
This validated declaration authorises the use of the label of Institut Bauen und Umwelt. It exclusively applies for the products mentioned, three years from date of issue. The holder of the declaration is liable for underlying data and supporting documents.	Validity
The declaration is complete and furnishes details of:         -       product definition and relevant building-physics-related information         -       raw materials and origin of the raw materials         -       descriptions of the product manufacture         -       information on product processing         -       information on the use stage, extraordinary influences and end-of-life stage         -       results of the life cycle assessment	Content of declaration
11. August 2009	Date of issue
Whennames	Signatures
Prof. DrIng. Horst J. Bossenmayer (President of IBU)	

This declaration was independently verified by the ad	Verification of the declaration	
h han	Ashde	Signatures

Prof. Dr.-Ing. Hans-Wolf Reinhardt (Chairman of the SVA) Dr. Eva Schmincke (Verifier appointed by SVA)

						Summary Environmental Product-Declaration
This Environmental Product Covering (PDL Floor Coveri PDL floor coverings are lan upper side of a primed co abrasive resistant, transpar	ng) minate flooring pro re board made of	ducts where wood fibre.	the décor laye The décor lay	er is directly a /er is covered	pplied to the with a high	Product description
floor stability. The laminate floor covering Additional technical charac average EPD. This informat	teristics of a speci	fic laminate fl	oor covering	can not be tal	en from this	Range of application
The Life Cycle Assessment the requirements of the Pro- member companies of the E data base. This life cycle as Production of the ray Installation Use End of life	duct Category Rule PLF as well as dat sessment covers th	s (PCR) for "f a from the "Gane following lif	loor coverings' aBi 4" LCA sof e cycle stages	'. Specific data tware were us :	from ed as the	Scope of the life cycle assessment
For all stages the respective The results are given for 1m maximum thickness of 12 m Energy consumption and LC complete version of this EPI	<sup>2</sup> of laminate floor m. CA results for the d	covering with	a minimum thi	ckness of 6 mr		Results of the life cycle assessment
		Produ	ction	End o	f Life	
Category	Unit	1m² (6mm)	1m² (12mm)	1m² (6mm)	1m² (12mm)	
Primary energy of non renewable resources	[MJ]	95.4	158.6	-57.7	-108.2	
Primary energy of renewable resources	[MJ]	98.0	185.3	-1.45	-2.72	
Global warming potential (GWP)	[kg CO <sub>2</sub> -Äqv.]	-2.5	-5.7	5.49	10.3	
Ozone depletion potential (ODP)	[kg R11-Äqv.]	6.50E-07	1.10E-06	-2.24E-07	-4.2E-07	
Acidification potential (AP)	[kg SO <sub>2</sub> -Äqv.]	0.020	0.034	0.0097	0.018	
Eutrophication potential (NP)	[kg PO₄-Äqv.]	0.0049	0.0087	0.0028	0.0052	
Photochemical oxidant formation (POCP)	[kg Ethen-Äqv.]	3.44E-03	0.0061	6.88E-05	0.00013	
Evidence and test results ca covering. (e.g. CE Labelling		e technical da	ta sheets of a	specific lamina	ate floor	Evidence and verification



Product group, PCR: Declaration holder: Number of Declaration: Laminate Floor Covering, Floor coverings, 2008-01 European Producers of Laminate Flooring e.V. EPD-ELF-2009211-E

### 0 Product definition

**0.1 Product** This Environmental Product Declaration refers to an average European PDL floor covering produced by manufacturers that are members of EPLF®.

Printed Décor Laminate Floor Covering (PDL Floor Covering)



- 1. Highly abrasion resistant UV finish
- 2. Décor layer
- 3. Hydro-basic primer
- 4. Wood fibre based core board
- 5. Backing

Laminate floor coverings described in this EPD are produced at European PDL floor covering production sites by member companies of EPLF®, they meet the requirements of /EN 15468/.

PDL floor coverings are laminate flooring products where the décor layer is directly applied to the upper side of a primed core board made of high density wood fibre. The décor layer is covered with a high abrasive resistant, transparent coating containing corundum. On the back side a stabilizing layer guarantees for floor stability.

This EPD covers the environmental impact of  $1m^2$  PDL floor covering with a thickness of min. 6mm to max. 12mm as shown in Table 1:

Table 1: Characteristics	of laminate floor coverings
--------------------------	-----------------------------

Characteristics	Va	lue	Unit	
Characteristics	min	max	onit	
Thickness of laminate floor covering	6	12	[mm]	

**0.2 Range of** The laminate floor coverings described in this EPD meet the requirements of the use classes according to /EN 15468/

Level of use	Domestic	Commercial
Moderate		
General		
Heavy		

Technical characteristics of a specific laminate floor covering have to be taken from the technical datasheets of a specific product.



Product group, PCR:	Laminate Floor Covering, Floor coverings, 2008-01
Declaration holder:	European Producers of Laminate Flooring e.V.
Number of Declaration:	EPD-ELF-2009211-E

- 0.3 Product The following standards/approvals apply for the PDL product group: Standard /Approval /EN 13329/ Laminate floor covering - Elements with a surface layer based on aminoplastic thermosetting resins- Specifications, requirements and test methods /EN 15468/ Laminate floor coverings - Elements with directly applied printing and resin surface layer - Specifications, requirements and test methods /EN 685/ Resilient, textile and laminate floor coverings - Classification /EN 14041/ Resilient, textile and laminate floor coverings - Essential characteristics /EN 13501-1/ Fire classification of construction products and building elements 04 Accreditation Not relevant for average EPD.
- **0.5 Delivery status** The scope of delivery conditions for the product group is described in Table 2. Specific information of the delivery status for a specific product can be taken from the individual specifications of a floor covering, e.g. marked on the floor covering's packaging.

### Table 2: Characteristics of laminate floor coverings

Characteristics	Va	lue	Unit	
Characteristics	min	max	Onic	
Thickness of the element	6	12	[mm]	
Length of the surface layer	300	2500	[mm]	
Width of the surface layer	70	400	[mm]	
Length and width of squared elements	250	650	[mm]	
Density	800	1200	[kg/m³]	

Laminate floor coverings which comply with the requirements of /EN 15468/ shall have the following information clearly marked by the manufacturer, either on their packaging, or on a label or information sheet included in the packaging: a) reference to /EN 15468/;

b) manufacturer's and/or supplier's identification;

c) product name;

d) colour/pattern and batch number;

e) symbol appropriate to the class of product according to chapter 0.2;

f) nominal dimensions of one floor covering element in millimetres;

g) number of elements contained in a packaging unit;

h) area in square metres contained in a packaging unit.



Product group, PCR: Declaration holder: Number of Declaration: Laminate Floor Covering, Floor coverings, 2008-01 European Producers of Laminate Flooring e.V. EPD-ELF-2009211-E

### 1 Material content

### 1.1 Material content of the product

materials

Table 3 describes the material content of the product in delivery condition.

### Table 3: Material content of the product

Component	nt Material mass [%] Renewable	Renewable	availability	origin		
Component	Material	6mm	12mm	resources	availability	origin
Core	HDF	96	98	yes	abundant	Europe
Base, décor backing layer	Water based acrylic paints	1.5	1	no	limited	Europe
Wear layer	Acrylic based, UV curing layer	2.5	1	no	limited	Europe
	corundum			no	limited	Europe

### 1.2 Production of HDF (high density fibreboard) main The core board is an HDE bo

The core board is an HDF board composed of wood fibres and thermosetting resins, mainly MUF (melamine-urea-formaldehyde).

### Water based acrylic paints

Water based acrylic paints are dispersions of acrylic polymers, pigments and water. They can be diluted with water, but become water-resistant when dry.

### Acrylic based, UV curing layer

The wear layer is based on an acrylic lacquer which polymerises and cures by ultraviolet light.

### Corundum (Al<sub>2</sub>O<sub>3</sub>)

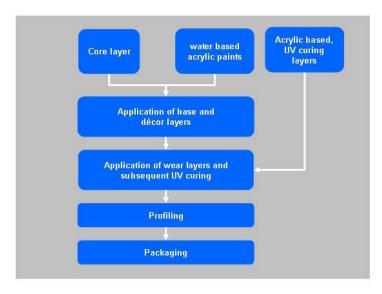
Bauxite is the mineral resource of corundum. By using  $Al_2O_3$  the surface layer of a laminate flooring obtains abrasion and wear resistance.

### 2 Production of the floor covering

2.1 Production Illustration of the production process of PDL laminate floor coverings: process



Product group, PCR: Declaration holder: Number of Declaration: Laminate Floor Covering, Floor coverings, 2008-01 European Producers of Laminate Flooring e.V. EPD-ELF-2009211-E



### Figure 1: PDL production process

The main material for the production of PDL floor coverings is the core board with a percentage of more than 96%. The HDF board production is included in the LCA, it is usually purchased and sometimes produced by the PDL-manufacturer himself.

### Application of base and décor layers:

In the first production step the base coat layer is applied and the décor layer, made of water based acrylic paints is printed on the HDF core board.

### Application of wear layer and UV curing:

In this production step the transparent wear layer is applied. This is an UV curing acrylic based paint which is hardened by ultraviolet light. The paint contains corundum which guarantees the abrasion and wear resistance properties of the floor covering.

### **Profiling:**

The pressed boards are cut to size and equipped with the tongue-and-groove assembly system.

### Packaging:

Laminate floorings are generally unit-packed and edge-protected using ribbed cardboard and shrink-wrapped in foil.

**2.2 Health, safety** and environ- The constitutional valid EU regulations as well as the further provisions of national law in the country of production are observed.

mental<br/>aspectsWater: The use of water in the laminate flooring production process is negligible.duringWhere water is needed, it either evaporates or is re-used in the internal water loop.Soil: There is no impact on soil.

production

Air: The constitutional valid regulations are observed. The emissions to air are far below the thresholds legally required.

### 3 Delivery and installation of the floor covering

**3.1 Delivery** In general the delivery of laminate floor coverings is carried out on the road by trucks (14-20t truck, 85% load). The average transport distance for the delivery of



Product group, PCR:	Laminate Floor Covering, Floor coverings, 2008-01
Declaration holder:	European Producers of Laminate Flooring e.V.
Number of Declaration:	EPD-ELF-2009211-E

PDL floor coverings to the end consumer in Europe is approx. 500 km.

During storage and transportation, it is important that the packing units are not exposed to wet conditions (rain) and unnecessary exposure to wind and weather should also be avoided.

**3.2** Installation Laminate floor coverings are generally installed floating. This means, the floor covering is not fixed to the sub floor using glue, nails etc. The floor covering panels are mainly mechanically assembled glue-less by means of tongue and groove.

Underlay material is needed when installing laminate floor coverings in order to achieve a levelling effect, thermal or acoustical insulation or protection against rising dampness. The following underlayment materials are generally used:

- synthetic foams
- renewable materials
- synthetic fibres
- others

Information about the installation of laminate floor coverings can be taken from the Code of Practice - Installation of Laminate Flooring (www.eplf.com). This Code of Practice provides general information. The installation instructions provided by the laminate flooring manufacturer or supplier are binding.

- **Appropriate means for protection against saw dust must be taken.**
- 3.3 Health, safety and environmental aspects during installation
- **3.4 Waste** Post-installation laminate floor covering waste may be recycled as wood based products (e.g. furniture, particle boards). When appropriate recycling facilities do not exist, laminate floor covering waste shall be thermally recycled.
- **3.5** Packaging
   Packaging requirements according to /EN 15468/: Laminate floor coverings shall be delivered in packages designed to protect the corners, edges and surfaces of the product, under normal conditions of transport and handling. Laminate flooring is accordingly unit-packed and edge-protected using ribbed cardboard and shrink-wrapped in foil. These packaging materials shall be collected separately and be recycled. Pallets that are used for the delivery can either be re-used (Euro pallets) or recycled as wood.

### 4 Use stage

**4.1 Use of the** Laminate floor coverings described in this EPD meet the requirements of the use classes mentioned in chapter 0.2

For this area of application, a minimum reference service life of 15 years can be assumed or longer if mentioned in the manufacturer's guarantee conditions. The technical service life can be longer.

**4.1.1** Cleaning and maintenance The regular cleaning of laminate floor coverings should be carried out according to the information on the Data Sheet on Cleaning provided by EPLF (<u>www.eplf.com</u>). The common cleaning method for laminate floor coverings is damp mopping. Loose dirt should be removed by means of a dry mop or a vacuum cleaner.

To model the environmental impact of the use stage within the scope of sustainable buildings, the cleaning methods and frequencies described in Table 4 are



Product group, PCR: Declaration holder: Number of Declaration:

#### Laminate Floor Covering, Floor coverings, 2008-01 European Producers of Laminate Flooring e.V. EPD-ELF-2009211-E

### considered:

### Table 4: Cleaning instructions

Level of use	Cleaning process	Cleaning frequency (times/week)	Consumption
domestic	Damp mopping	1 per week	water
domestic	Vacuum cleaning	2 per month	electricity
commercial	Damp mopping	2 per week	water
commercial	Vacuum cleaning	4 per month	electricity

- **4.1.2 Prevention of structural damage** To prevent structural damage, it is important to choose a laminate floor covering in accordance with the intended use conditions and install it in accordance to the manufacturer's installation instructions (see also chapter 3.2).
- 4.2 Health aspects during usage
   4.2 Health aspects during usage
   4.3 Laminate floor coverings described in this EPD fulfil the requirements according to /EN 14041/ (CE Labelling) and national requirements e.g. /AgBB scheme/ in Germany.
   According to the technical position paper of Fraunhofer Wilhelm-Klauditz-Institut

According to the technical position paper of Fraunhofer Wilhelm-Klauditz-Institut Holzforschung in Braunschweig (Germany), laminate floor coverings are in general very low emitting (www.eplf.com) /WKI/.

### 5 Singular effects

- **5.1 Fire** The reaction to fire (fire classification incl. smoke development) is determined according to /EN 14041/. The classes of reaction to fire of an individual product can be taken from the CE- labelling of the product (e.g. on the packaging or the technical data sheet).
- **5.2 Water** An appropriate DPM (Damp Proof Membrane) needs to be installed under laminate floor coverings in order to hold back potential rising dampness. Exposure to moisture during a longer period of time can lead to irreversible destruction of the material.
- **5.3 Mechanical damage** Choosing the right floor covering and underlayment in accordance with application area and taking the precautions recommended by the manufacturer should prevent mechanical damage. The cleaning and maintenance instructions of the manufacturer shall be followed.

### 6 End of life stage

The post consumer laminate floor covering waste can be classified according to the "European Waste Catalogue"/EWC/. The main category is:

17 construction and demolition wastes / EWC code 170201 wood.

Other classifications according to the local waste management systems are also possible.

6.1 Recycling or re-use Post-consumer laminate floor covering waste can be recycled as wood based products. When appropriate recycling facilities do not exist, laminate floor covering shall be thermally recycled.

A re-installation of laminate floor coverings is possible.

6.2 **Disposal** The laminate floor coverings should be recycled or re-used (see 6.1).



Product group, PCR:Laminate Floor Covering, Floor coverings, 2008-01Declaration holder:European Producers of Laminate Flooring e.V.Number of Declaration:EPD-ELF-2009211-E

### 7 Life cycle assessment

7.1 General The LCA covers all life cycle stages from cradle to grave.

- **7.2 Functional** The functional unit is 1 m<sup>2</sup> laminate floor covering for a reference service life of 15 years.
- **7.3 Cut-off** The cut-off criteria described in the /PCR/ are applied. Input data for energy usage and mass are sufficiently available and considered in the LCA.
- **7.4** Allocation According to /ISO 14044/, allocation is defined as partitioning the input or output flows of a process or a product system between the product system under study and one or more other product systems. In case the LCI data of the companies differ, allocation is based on the companies' market shares. For the end of life a thermal recycling of post-consumer laminate flooring waste in a Waste Incineration Plant (WIP) is considered. The respective credit for energy substitution is based on a European electric power and steam mix.
- **7.5 Background data** The used background data are the International Reference Life Cycle Data System /ILCD/ integrated in the GABI software and the /GABI 4/ background database. For the electric and thermal energy average European background data are used.
- **7.6 Data quality** The age of the used data is less than five years. The data of the foreground processes is based on input-output analyses at European production sites (Germany).
- 7.7 System The LCA considers all life cycle stages from cradle to grave.
- **boundary** The **production stage** includes all relevant processes from "cradle to factory gate" within the cut off rules. This includes for example the extraction and manufacture of all raw materials and their delivery to the production site, the manufacturing of floor coverings from raw materials, storage and transports. Packaging is included.

The **installation stage** includes the delivery of the laminate floor covering to the point of installation and its fitting. For the fitting waste and the packaging material a thermal recycling in a WIP is considered. Underlayment necessary for the fitting are <u>not</u> included.

The **use stage** includes the cleaning of the laminate floor covering for the 15-year reference service life. The cleaning frequencies described in Table 4 are considered for an average level of use (90% domestic and 10% commercial level of use).

The **end of life stage** includes the transport of the floor covering to the end of life processes. In this LCA, thermal recycling of post-consumer laminate flooring waste in a WIP is considered. All waste management processes are included in the calculation until final deposition, with the exception of the deposition of nuclear waste, which cannot be modelled due to its extremely long deposition times.

- **7.8** Note on use stage The estimated service life of a floor covering depends e.g. on the type of floor covering and the area of application, the user himself and the maintenance of the product. Comparisons of different floor coverings are only allowed, if these parameters are considered in a consistent way. In the LCA, the results are declared for a 15-year reference service life.
- **7.9 Results of the** The LCI and LCA results are listed in the following tables. **assessment**



Product group, PCR: Declaration holder: Number of Declaration: Laminate Floor Covering, Floor coverings, 2008-01 European Producers of Laminate Flooring e.V. EPD-ELF-2009211-E

### 7.9.1 Production stage

### Table 5: LCI and LCA results for the production stage

Parameter	Unit per m²	1m <sup>2</sup> laminate floor covering (6 mm thickness)	1m² laminate floor covering (12 mm thickness)
Primary energy, non-renewable	[MJ]	95.4	158.6
Primary energy, renewable	[MJ]	98.0	185.3
Global warming potential (GWP 100)	[kg CO <sub>2</sub> -eqv.]	-2.5	-5.8
Ozone depletion potential (ODP)	[kg R11-eqv.]	6.50E-07	1.10E-06
Acidification potential (AP)	[kg SO <sub>2</sub> -eqv.]	0.020	0.034
Eutrophication potential (EP)	[kg PO₄-eqv.]	0.0049	0.0087
Photochemical oxidation formation potential (POCP)	[kg ethylene- eqv.]	3.44E-03	0.0061

### 7.9 Installation Table 6: LCI and LCA results for the delivery and installation

Parameter	Unit per m²	1m² laminate floor covering (6 mm thickness)	1m <sup>2</sup> laminate floor covering (12 mm thickness)
Primary energy, non-renewable	[MJ]	1.6	4.4
Primary energy, renewable	[MJ]	-0.027	-0.023
Global warming potential (GWP 100)	[kg CO <sub>2</sub> -eqv.]	0.36	0.55
Ozone depletion potential (ODP)	[kg R11-eqv.]	-4.46E-09	-4.09E-09
Acidification potential (AP)	[kg SO <sub>2</sub> -eqv.]	1.37E-03	2.59E-03
Eutrophication potential (EP)	[kg PO₄-eqv.]	2.51E-04	4.61E-04
Photochemical oxidation formation potential (POCP)	[kg ethylene- eqv.]	1.14E-04	2.18E-04

### 7.9.1 Use stage Table 7: I

### Table 7: LCI and LCA results for the use stage

Parameter	Unit per m <sup>2</sup> and year	1m <sup>2</sup> laminate floor covering
Primary energy, non-renewable	[MJ]	1.7
Primary energy, renewable	[MJ]	0.08
Global warming potential (GWP 100)	[kg CO <sub>2</sub> -eqv.]	0.25
Ozone depletion potential (ODP)	[kg R11-eqv.]	1.24E-08
Acidification potential (AP)	[kg SO <sub>2</sub> -eqv.]	0.00072
Eutrophication potential (EP)	[kg PO <sub>4</sub> -eqv.]	0.00019
Photochemical oxidation formation potential (POCP)	[kg ethylene- eqv.]	4.33E-05



Product group, PCR:	Laminate Floor Covering, Floor coverings, 2008-01
Declaration holder:	European Producers of Laminate Flooring e.V.
Number of Declaration:	EPD-ELF-2009211-E

The values are given for a one-year usage. For the modelling of the whole life cycle these values have to be multiplied with the respective service life of the floor covering.

7.9.2 End of life stage

Table 8: LCI and LCA results for the end of life stage

Parameter	Unit per m²	1m <sup>2</sup> laminate floor covering (6 mm thickness)	1m <sup>2</sup> laminate floor covering (12 mm thickness)	
Primary energy, non-renewable	[MJ]	-57.7	-108.2	
Primary energy, renewable	[MJ]	-1.45	-2.72	
Global warming potential (GWP 100)	[kg CO <sub>2</sub> -eqv.]	5.49	10.3	
Ozone depletion potential (ODP)	[kg R11-eqv.]	-2.24E-07	-4.2E-07	
Acidification potential (AP)	[kg SO <sub>2</sub> -eqv.]	0.0097	0.018	
Eutrophication potential (EP)	[kg PO₄-eqv.]	0.0028	0.0052	
Photochemical oxidation formation potential (POCP)	[kg ethylene- eqv.]	6.88E-05	0.00013	

- 7.10 Life cycle inventory analysis
   The following chapters describe the LCI parameters required by the PCR floor covering for 1m<sup>2</sup> of laminate floor covering. All life cycle stages are considered for a 15-year use.
- **7.10.1 Primary energy** Figure 2 shows the **renewable primary energy** consumption for 1m<sup>2</sup> of laminate floor covering subdivided in the different life cycle stages: production, delivery to the point of installation, fitting, cleaning and end of life, for a 15-year reference service life. The **renewable primary energy** mainly results from the production process. The influence of the other life cycle stages is negligible.

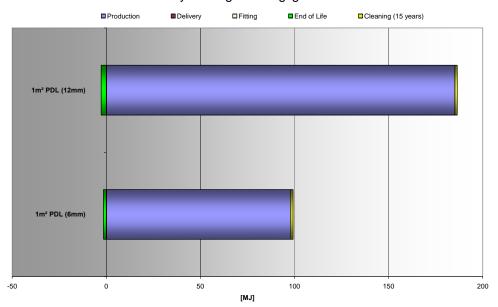


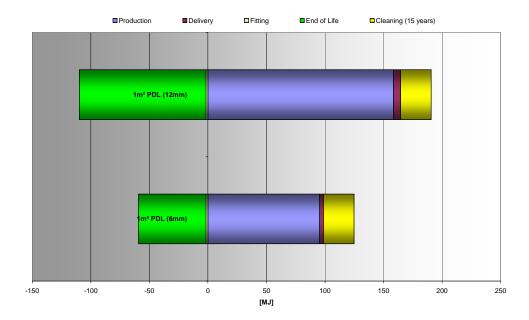
Figure 2: Consumption of renewable primary energy (ref. service life: 15 years)



Product group, PCR: Declaration holder: Number of Declaration: Laminate Floor Covering, Floor coverings, 2008-01 European Producers of Laminate Flooring e.V. EPD-ELF-2009211-E

Figure 3 shows the **non-renewable primary energy** consumption for 1m<sup>2</sup> of laminate floor covering subdivided into the different life cycle stages.

The **non-renewable primary energy** consumption is mainly determined by the production process. Delivery and fitting have only marginal effects. Cleaning per 15 years requires an amount of 26 MJ/m<sup>2</sup>. The credit for the non-renewable primary energy results from thermal recycling (energy substitution) of the post consumer laminate waste.



# Figure 3: Consumption of non-renewable primary energy for the whole life cycle (reference service life: 15 years)

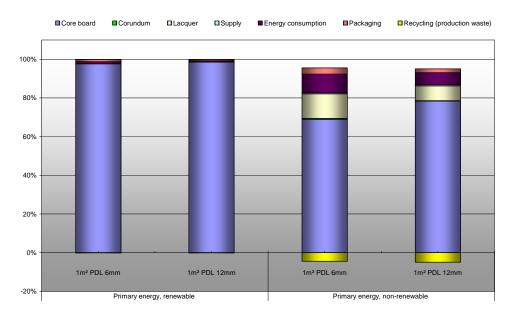
In Table 9 the balance of consumed primary energy for a 15-year usage and the credit from energy substitution for the laminate floor coverings are listed.

Parameter	Unit per m²	1m² laminate floor covering (6 mm thickness)	1m² laminate floor covering (12 mm thickness)
Primary energy, non-renewable	[MJ]	65.4	80.8
Primary energy, renewable	[MJ]	97.7	183.0

Figure 4 breaks down the consumption of **non-renewable** and **renewable primary energy** for the **production stage** of 1m<sup>2</sup> PDL floor covering.



Product group, PCR: Declaration holder: Number of Declaration: Laminate Floor Covering, Floor coverings, 2008-01 European Producers of Laminate Flooring e.V. EPD-ELF-2009211-E



# Figure 4:Contribution of production parameters to primary energy consumption

Approximately 98% of **renewable primary** energy consumption results from the core board, this is mainly the sunlight energy locked into the wood by photosynthesis.

Depending on the thickness of the laminate floor covering, 69% to 78% of the **non-renewable primary energy** consumption results from the production of the core board. For the provision of lacquer and paint 8% to 13% and for the production relevant energy consumption (thermal and electric) 6% to 10% are consumed. Packaging (2-3%) and corundum (<0.5%) play a secondary role. The thermal recycling (energy substitution) of production waste results in a credit of approx. 5%.

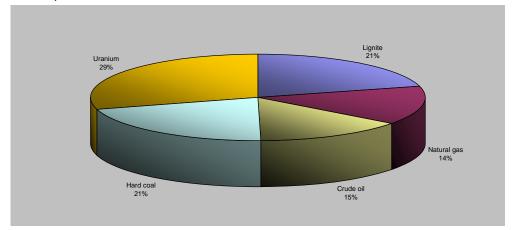


Figure 5 specifies the **non-renewable** resources for the primary energy consumption.

Figure 5:Breakdown of non-renewable resources (15 years)



Product group, PCR:	Laminate Floor Covering, Floor coverings, 2008-01
Declaration holder:	European Producers of Laminate Flooring e.V.
Number of Declaration:	EPD-ELF-2009211-E

7.10.2 Non-renewable material resources are of fossil or mineral origin. They are either used as energy source or as raw material for the product.
 The non-renewable resources used as energy source are described in chapter

7.10.1. The non-renewable mineral resources are >95% overburden, which is in general produced by mining, a background process for energy generation.

### 7.10.3 Water Table 10: Water consumption (reference service life 15 years)

Parameter	Unit	1m² laminate floor covering (6 mm thickness)	1m <sup>2</sup> laminate floor covering (12 mm thickness)
Production stage	[l/m²]	30.1	45.8
Delivery and fitting	[l/m²]	0.2	0.2
Use stage	[l/m²]	18.1	18.1
End of life	[l/m²]	7.1	13.3

The water consumption is the aggregated value of input and output. Water that is used for floor cleaning (approx. 7  $I/m^2$  per year) goes back into the water cycle after wastewater treatment, the respective water pollutants are considered.

#### 7.10.4 Waste

### Table 11: Waste (reference service life 15 years)

Parameter	Unit	1m² laminate floor covering (6 mm thickness)	1m <sup>2</sup> laminate floor covering (12 mm thickness)
Sedim	entation/deposition	n	
Production stage	[kg/m²]	14.7	26.5
Delivery and fitting	[kg/m²]	-0.05	-0.05
Use stage	[kg/m²]	2.5	2.5
End of life	[kg/m²]	-2.5 -4.7	
Μ	lunicipal waste		
Production stage	[kg/m²]	0.015	0.021
Delivery and fitting	[kg/m²]	5.00E-08	5.00E-08
Use stage	[kg/m²]	0.027	0.027
End of life	[kg/m²]	4.13E-05	8.08E-05
Hazardo	us and nuclear wa	iste	
Production stage	[kg/m²]	0.022	0.038
Delivery and fitting	[kg/m²]	0.002	0.002
Use stage	[kg/m²]	0.002	0.002
End of life	[kg/m²]	-0.002	-0.004



Product group, PCR:	Laminate Floor Covering, Floor coverings, 2008-01
Declaration holder:	European Producers of Laminate Flooring e.V.
Number of Declaration:	EPD-ELF-2009211-E

7.11 Life cycle impact assessment The life cycle impact assessment is defined as a phase of life cycle assessment with the objective of understanding and evaluating the magnitude and significance of the potential environmental impacts for a product system throughout the life cycle of the Product /ISO 14044/. The following parameters, based on CML 2002 /CML 2002/, are considered /GABI 4/:

### **Global Warming Potential (GWP 100)**

The Global Warming Potential, an indicator that refers to the amount of global warming caused by a substance. The GWP is the ratio of the warming caused by a substance to the warming generated by a similar mass of carbon dioxide. GWP100 translates the quantity of emission of gases into a common measure to compare their contributions - relative to carbon dioxide - to the absorption of infrared radiation in a 100 year perspective.

### **Acidification Potential (AP)**

Acidification potential is the result of aggregating acid, expressed in SO2 equivalents. The AP is an important environmental indicator. Acidification potential translates the quantity of emission of substances into a common measure to compare their contributions to the capacity of releasing hydrogen ions. Acidification originates from the emissions of sulphur dioxide and oxides of nitrogen. In the atmosphere, these oxides react with water vapour and form acids which subsequently fall down to earth in the form of rain or snow or as dry depositions.

### **Ozone depletion potential (ODP)**

The ODP is the ratio of the impact on ozone of a chemical compared to the impact of a similar mass of CFC-11. The ODP of CFC-11 itself is defined to be 1.0. Other ozone-depleting substances have ODPs ranging from 0.02 to 10. Ozone forms a layer in the stratosphere protecting plants and animals from much of the sun's harmful UV-radiation. The ozone levels have declined as a consequence of CFCs and halons released into the atmosphere. A depletion of the ozone layer will increase the UV-radiation at ground level.

### Photochemical ozone creation potential (POCP)

Photochemical ozone or ground level ozone is formed by the reaction of volatile organic compounds and nitrogen oxides in the presence of heat and sunlight. Ground-level ozone forms readily in the atmosphere, usually during hot summer weather. Photochemical ozone creation potential translates the quantity of emission of gases into a common measure to compare their contributions - relative to ethylene - to the formation of photochemical oxidants, measured in kg C2H4-Equivalent.

### **Eutrophication Potential (EP)**

Index used to measure nutrient enrichment (eutrophication), which may result in algal blooms, caused by the release of sulphur, nitrogen, phosphorous and degradable organic substances into the atmosphere and water courses.



Product group, PCR: Declaration holder: Number of Declaration: Laminate Floor Covering, Floor coverings, 2008-01 European Producers of Laminate Flooring e.V. EPD-ELF-2009211-E

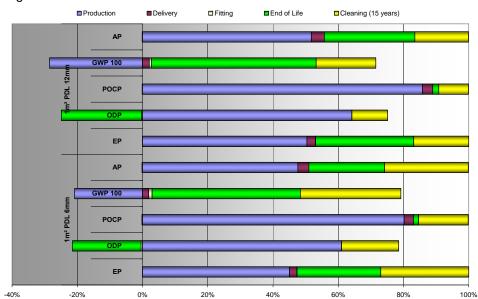


Figure 6 shows the percentage of all life cycle stages related to the impact categories.

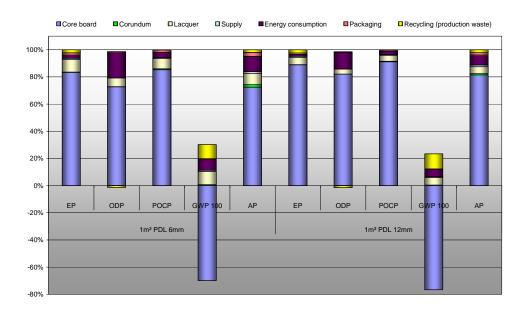
## Figure 6: Breakdown of LCA impact categories for all life cycle stages (reference service life: 15 years)

The balance shows credits for GWP 100 and ODP. The greenhouse gas carbon dioxide is locked in from the air in the course of the tree growth via photosynthesis and stored during the use stage. This carbon dioxide is not released until the end of life through thermal utilisation in e.g. a WIP. Due to the fact, that the core board of laminate flooring is wood based, the  $CO_2$  fixation results in a credit for GWP. The credit for ODP results from the thermal recycling and the respective substitution of energy generation processes from fossil resources. The impacts of delivery and fitting are of little importance. The contribution of cleaning over a 15-year reference service life period is more relevant.

A closer examination of the production stage is given in Figure 7. Figure 7 shows the percentage of the different production parameters on the impact categories.



Product group, PCR: Declaration holder: Number of Declaration: Laminate Floor Covering, Floor coverings, 2008-01 European Producers of Laminate Flooring e.V. EPD-ELF-2009211-E



### Figure 7: Percentage of production parameters for production stage

It is obvious that the background data for the production of the core board shows the highest percentage (>70%) in all impact categories. The energy consumption has a share of 1% to 19%. Supply, corundum and packaging have only marginal influence on the environment. The recycling of production waste is in all categories negligible except GWP (approx. 9%).

**7.12** Interpretation The EPD is valid for laminate floor coverings with a minimum thickness of 6mm to a maximum thickness of 12mm and a reference service of 15 years. The LCA results show a linear correlation between the thickness of a laminate floor covering and their environmental impact.

The following instruction should help the user of this EPD to calculate the environmental impact of laminate floor coverings with other thicknesses and service lives.

For **the production**, **delivery**, **installation** and **end of life stage**, the values of the **6mm** floor covering have to be multiplied with the factors given in table 12.

Parameter	F	Factors for different thicknesses			
	7mm	8mm	9mm	10mm	11mm
Primary energy, non-renewable	1,06	1,12	1,19	1,28	1,34
Primary energy, renewable	1,14	1,30	1,46	1,62	1,77
Global warming potential (GWP 100)	1,08	1,17	1,26	1,36	1,45
Ozone depletion potential (ODP)	1,09	1,19	1,29	1,43	1,52
Acidification potential (AP)	1,12	1,26	1,39	1,54	1,67
Eutrophication potential (EP)	1,13	1,28	1,43	1,57	1,71
Photochemical oxid. f. potential (POCP)	1,13	1,27	1,41	1,56	1,69

 Table 12: Factors for the calculation of the environmental impact of floor

 coverings with different thicknesses



Product group, PCR:	Laminate Floor Covering, Floor coverings, 2008-01
Declaration holder:	European Producers of Laminate Flooring e.V.
Number of Declaration:	EPD-ELF-2009211-E

The environmental impact of the **use stage** is determined by the water and energy consumption of the floor covering cleaning. The values described in Table 7 are based on the cleaning instructions mentioned in Table 4 per year.

These values (Table 7) have to be multiplied with the respective reference service life.

Calculation for environmental impact of  $1m^2$  laminate floorings with variant thicknesses and service lives:

 $\sum = (P_{(Table 5)} + I_{(Table 6)} + EOL_{(Table 8)}) * Factor_{(Table 12)} + US_{(Table 7)} * n$ 

- P: Environmental impact of Production
- I: Environmental impact of Installation
- EOL: Environmental impact of End of Life
- US: Environmental impact of one year Use Stage
- n: service life in years

For the calculation of the environmental impact of installation waste the values for production (Table 5), delivery and installation (Table 6) and end of life (Table 8) have to be multiplied with the amount of waste (e.g. 3% installation waste, factor 1.03).

### 8 Additional information, evidence and test

Specific evidence and test results have to be taken from the technical data sheet of a specific PDL floor covering (e.g. CE Labelling, AgBB).

### 9 PCR Document and Verification

This EPD is based on the PCR floor coverings, 2008-01.

PCR review, was conducted by: Advisory board IBU: Prof. DrIng. Hans-Wolf Reinhardt (Universität Stuttgart, IWB)		
Independent verification of the declaration and data, according to ISO 14025:		
Third party verification: Dr. Eva Schmincke		



.

Page 20

Product group, PCR:Laminate Floor Covering, Floor coverings, 2008-01Declaration holder:European Producers of Laminate Flooring e.V.Number of Declaration:EPD-ELF-2009211-E

10	References	
	/AgBB scheme/	Third party verification: Dr. Eva Schmincke
	/ILCD/	
	/EN 685/	Resilient, textile and laminate floor coverings-Classification, 2007
	/EN 13329/	Laminate floor coverings - Elements with surface layer based on aminoplastic thermosetting resins-Specifications, requirements and test methods, 2009
	/EN 13501-1/	Fire classification of construction products and building elements, Part 1: Classification using data from reaction to fire tests, 2007
	/EN 14041/	Resilient, textile and laminate floor coverings-Essential Characteristics, 2008
	/EN 15468/	Laminate floor coverings - Elements with directly applied printing and resin surface layer – Specifications, requirements and test methods, 2008
	/EWC/	94/3/EC Commission Decision of 20 December 1993 establishing a list of wastes pursuant to Article 1a of Council Directive 75/442/EEC on waste, 1993
	/GaBi 4/	Software-System and Databases for Life Cycle Engineering Copyright TM. Stuttgart, Echterdingen
	/ISO 14025/	Environmental labels and declarations-Type III environmental declarations-Principles and procedures, 2006
	/ISO 14040/	Environmental management-Life cycle assessment-Principles and Framework, 2006
	/ISO 14044/	Environmental management-Life cycle assessment-requirements and guidelines, 2006
	/PCR/	PCR - Floor Coverings Product category Rules, 2008
	/WKI/	Marutzky, R.: Technical Position Paper: Laminate flooring-Floor coverings with a good ecological profile, Fraunhofer Wilhelm-Klauditz-Institut Holzforschung, 2007





Institut Bauen und Umwelt e.V.

### Publisher:

Institut Bauen und Umwelt e.V. Rheinufer 108 53639 Königswinter Tel.: 02223 296679 0 Fax: 02223 296679 1 E-Mail: info@bau-umwelt.com Internet: www.bau-umwelt.com

Layout:

EPLF® European Producers of Laminate Flooring e.V.

### **Picture Credits:**

EPLF® European Producers of Laminate Flooring e.V. Mittelstr. 50 33602 Bielefeld Germany Phone: +49 521 136976-0 Fax: +49 521 122559 E-Mail: info@eplf.com Internet: www.eplf.com